CIP - Каталогизација у публикацији Народна и универзитетска библиотека Републике Српске, Бања Лука

621.3(082)(086.76) 621(082)(086.76)

МЕЂУНАРОДНА конференција о достигнућима у машинству и индустријском инжењерству (16 ; 2023 ; Бања Лука)

Proceedings [Електронски извор] : DEMI 2023 / [16th international conference on accomplishments in mechanical and industrial engineering, Banja Luka, Jun 2023 ; editor in chief Petar Gvero]. - El. zbornik. - Banja Luka : Faculty of Mechanical Engineering, 2023. - 1 електронски оптички диск (CD-ROM) : слика ; 12 cm

Систематски захтјеви: нису наведени. - Насл. са насл. екрана. -Ел. публикација у ПДФ формату опсега 533 стр. - Опис извора дана 7. 06. 2023. - Библиографија уз сваки рад.

ISBN 978-99976-11-04-8

COBISS.RS-ID 138545409

University of Banja Luka Faculty of Mechanical Engineering

PROCEEDINGS DEMI 2023

Banja Luka, Jun 2023

16TH INTERNATIONAL CONFERENCE ON ACCOMPLISHMENTS IN MECHANICAL AND INDUSTRIAL ENGINEERING

DEMI 2023

Supported by:

MINISTRY FOR SCIENTIFIC AND TECHNOLOGICAL DEVELOPMENT, HIGHER EDUCATION AND INFORMATION SOCIETY OF THE REPUBLIC OF SRPSKA

Organizer and publisher: FACULTY OF MECHANICAL ENGINEERING UNIVERSITY OF BANJA LUKA

Co-organizer:

FACULTY OF MECHANICAL ENGINEERING UNIVERSITY OF NIŠ, SERBIA

FACULTY OF MECHANICAL ENGINEERING UNIVERSITY OF PODGORICA, MONTENEGRO

FACULTY OF ENGINEERING HUNEDOARA UNIVERSITY POLITEHNICA TIMIŞOARA, ROMANIA REYKJAVIK

UNIVERSITY, ICELAND

For publisher: Full Prof. Aleksandar Milašinović, PhD

Editor of chief:

Full Prof. Petar Gvero, PhD

Executive editor:

Biljana Prochaska, PhD Milivoj Stipanović, BsC

ORGANIZING COMMITTEE

Prof. Petar Gvero, PhD Chairman of Organizing and Scientific Committee Faculty of Mechanical Engineering, University of Banja Luka

Prof. Aleksandar Milašinović, PhD Prof. Zorana Tanasić, PhD Assoc. Prof. Stevo Borojević, PhD Assoc. Prof. Goran Janjić, PhD Assist. Prof. Dejan Branković, PhD Prof. Uroš Karadžić, PhD (Faculty of Mechanical Engineering, Podgorica) Assoc. Prof. Dejan Mitrović, PhD (Faculty of Mechanical Engineering, Niš) Assoc. Prof. Sorin Ioan Deaconu. PhD (Faculty of Engineering Hunedoara, Romania) Assist. Prof. David C. Finger, PhD School of Science and Engineering University of Reykjavik, Iceland Goran Jotić, Senior Assistant, MSc Saša Tešić, Assistant, MSc Gordana Tošić, Assistant, MSc Ivana Savković, Assistant, MSc Dijana Đeorđić, Assistant, MSc Biljana Prochaska, PhD Sanja Maglov, MA+ Boro Marić, BA Law Nedeljka Sladojević Putnik, BA Economics Milivoj Stipanović, BSc Zoran Grahovac, Assistant, MSc Milisav Marković, Senior Assistant, MSc

SCIENTIFIC COMMITTEE

Prof. Darko Knežević, PhD Faculty of Mechanical Engineering University of Banja Luka

Prof. Radivoje Mitrović, PhD Faculty of Mechanical Engineering University of Belgrade

Prof. Vlastimir Nikolić, PhD Faculty of Mechanical Engineering University of Niš

Prof. Nenad T. Pavlović, PhD Faculty of Mechanical Engineering University of Niš

Prof. Igor Vušanović, PhD Faculty of Mechanical Engineering Podgorica, University of Montenegro

Prof. Gelu Ovidiu Tirian, PhD University Politehnica Timisoara Romania

Prof. Dejan Lukić, PhD Faculty of Technical Sciences University of Novi Sad

> Prof. Saša Živanović, PhD Faculty of Mechanical Engineering University of Belgrade

Prof. Mijodrag Milošević, PhD Faculty of Technical Sciences University of Novi Sad

Prof. Aleksandar Milašinović, PhD Faculty of Mechanical Engineering University of Banja Luka

> Prof. Milan Tica, PhD Faculty of Mechanical Engineering University of Banja Luka

> Prof. Izet Bjelonja, PhD Faculty of Mechanical Engineering

> > University of Sarajevo

Prof. Milan Zeljković, PhD Faculty of Technical Sciences University of Novi Sad

Prof. Slobodan Tabaković, PhD Faculty of Technical Sciences University of Novi Sad

Prof. Franci Pušavec, PhD Faculty of Mechanical Engineering University of Ljubljana

Prof. Miodrag Manić, PhD Faculty of Mechanical Engineering University of Niš

Prof. Milenko Sekulić, PhD Faculty of

Technical Sciences University of Novi Sad

Prof. Mileta Janjić, PhD Faculty of Mechanical Engineering Podgorica, University of Montenegro

Assist. Prof. Davorin Kramar, PhD University of Ljubljana, Slovenia

Prof. Simo Jokanović, PhD Faculty of Mechanical Engineering University of Banja Luka

Prof. Gordana Globočki-Lakić, PhD Faculty of Mechanical Engineering University of Banja Luka

Prof. Ardelean Erika, PhD University Politehnica Timisoara Romania

Prof. Petar Gvero, PhD Faculty of Mechanical Engineering University of Banja Luka

Prof. Slobodan Lubura, PhD

Faculty of Electrical Engineering University of East Sarajevo

Prof. Sanda Midžić – Kurtagić, PhD Faculty of Mechanical Engineering University of Sarajevo

Assoc. Prof. Srđan Vasković, PhD Faculty of Mechanical Engineering University of East Sarajevo

Prof. Bratislav Blagojević, PhD Faculty of Mechanical Engineering University of Niš

Prof. Milan Radovanović, PhD Faculty of Mechanical Engineering University of Belgrade

Prof. Dragoslava Stojiljković, PhD Faculty of Mechanical Engineering University of Belgrade

> Prof. Nebojša Manić, PhD Faculty of Mechanical Engineering University of Belgrade

> Prof. Milan Lečić, PhD Faculty of Mechanical Engineering University of Belgrade

Prof. Neven Duić, PhD Faculty of Mechanical Engineering and Naval Architecture University of Zagreb

Prof. Vojislav Novaković, PhD NTNU, Norway

Prof. Milan Rackov, PhD Faculty of Technical Sciences University of Novi Sad

Prof. Mirko Blagojević, PhD Faculty of Engineering Sciences University of Kragujevac

Prof. Sanjin Troha, PhD Faculty of Engineering University of Rijeka, Croatia

Prof. Nebojša Rašović, PhD Faculty of Mechanical Engineering, Computing and Electrical Engineering, University of Mostar

Prof. Miroslav Milutinović, PhD Faculty of Mechanical Engineering University of University of East Sarajevo

Prof. Nataša Trišović, PhD Faculty of Mechanical Engineering University of Belgrade

Prof. Mladomir Milutinović, PhD Faculty of Technical Science University of Novi Sad

Prof. Dražan Kozak, PhD University of Josip Juraj Strossmayer in Osijek, Croatia

Prof. Dragan Milčić, PhD Faculty of Mechanical Engineering University of Niš

Prof. Radoslav Tomović, PhD Faculty of Mechanical Engineering Podgorica, University of Montenegro

Prof. Janko Jovanović, PhD Faculty of Mechanical Engineering Podgorica, University of Montenegro

Prof. Nebojša Radić, PhD Faculty of Mechanical Engineering University of East Sarajevo

Prof. Tomaž Berlec, PhD Faculty of Mechanical Engineering University of Ljubljana

Prof. Janez Kušar, PhD Faculty of Mechanical Engineering University of Ljubljana

Prof. Platon Sovilj, PhD Faculty of Technical Sciences University of Novi Sad

Prof. Gordana Stefanović, PhD Faculty of Mechanical Engineering University of Niš

Prof. Miladin Stefanović, PhD Faculty of Engineering Sciences University of Kragujevac

Prof. Vlado Medaković, PhD Faculty of Mechanical Engineering University of East Sarajevo

Prof. Valentina Golubović-Bugarski, PhD, Faculty of Mechanical Engineering, University of Banja Luka

> Prof. Strain Posavljak, PhD Faculty of Mechanical Engineering University of Banja Luka

> Prof. Vid Jovišević, PhD Faculty of Mechanical Engineering University of Banja Luka

> Prof. Živko Babić, PhD Faculty of Mechanical Engineering University of Banja Luka

Prof. Atul Bhaskar, PhD University of Southampton United Kingdom

Prof. Socalici Ana, PhD University Politehnica Timisoara Romania

Prof. Milan Banić, PhD Faculty of Mechanical Engineering University of Niš

Prof. Aleksandar Sedmak, PhD Faculty of Mechanical Engineering University of Belgrade

Prof. Branko Blanuša, PhD Faculty of Electrical Engineering University of Banja Luka

Assist. Prof. Srđan Savić, PhD Faculty of Technical Sciences University of Novi Sad

Prof. Dejan Mitrović, PhD Faculty of Mechanical Engineering University of Niš

Prof. Goran Janevski, PhD Faculty of Mechanical Engineering University of Niš Prof. Uroš Karadžić, PhD Faculty of Mechanical Engineering Podgorica, University of Montenegro

Prof. Deaconu Sorin, PhD University Politehnica Timisoara Romania

Prof. Bordeasu Ilare, PhD University Politehnica Timisoara Romania

Assist. Prof. Dejan Branković, PhD Faculty of Mechanical Engineering University of Banja Luka

> Prof. Vinko Babić, PhD Faculty of Mechanical Engineering University of Banja Luka

Prof. Jovanka Lukić, PhD Faculty of Engineering Sciences University of Kragujevac

Prof. Goran Petrović, PhD Faculty of Mechanical Engineering University of Niš

Prof. Radoje Vujadinović, PhD Faculty of Mechanical Engineering Podgorica, University of Montenegro

Prof. Snežana Petković, PhD Faculty of Mechanical Engineering University of Banja Luka

Prof. Miodrag Hadžistević, PhD Faculty of Technical Sciences University of Novi Sad

Prof. Branko Štrbac, PhD, PhD Faculty of Technical Sciences University of Novi Sad

Prof. Bratislav Blagojević, PhD Faculty of Mechanical Engineering University of Niš

Prof. Peđa Milosavljević, PhD Faculty of Mechanical Engineering University of Niš

Prof. Jelena Šaković Jovanović, PhD Faculty of Mechanical Engineering Podgorica, University of Montenegro

> Prof. Mladen Todić, PhD Faculty of Mechanical Engineering University of Banja Luka

> Prof. Milija Krajišnik, PhD Faculty of Mechanical Engineering University of East Sarajevo

Prof. Ilija Ćosić, Emeritus Faculty of Technical Sciences University of Novi Sad Prof. Zorana Tanasić, PhD Faculty of Mechanical Engineering University of Banja Luka

Prof. Mirko Soković, PhD University of Ljubljana, Slovenia

Prof. Miroslav Bobrek, PhD Faculty of Mechanical Engineering University of Banja Luka

Prof. Goran Janjić, PhD

Faculty of Mechanical Engineering University of Banja Luka

Prof. Igor Budak, PhD Faculty of Technical Sciences University of Novi Sad

Prof. Tihomir Latinović, PhD Faculty of Mechanical Engineering University of Banja Luka

Assist. Prof. Bojan Knežević, PhD Faculty of Mechanical Engineering University of Banja Luka

Prof. Sead Pašić, PhD Faculty of Mechanical Engineering, "Džemal Bijedić", University in Mostar

Prof. Borut Kosec, PhD Faculty of Natural Sciences and Engineering, University of Ljubljana

Prof. Darko Bajić, PhD Faculty of Mechanical Engineering Podgorica, University of Montenegro

Prof. Dragoslav Dobraš, PhD Faculty of Mechanical Engineering University of Banja Luka

Senior Scient. Eng. Milica Grahovac, PhD, Lawrence Berkeley National Laboratory, USA

Prof. Doina Frunzaverde, PhD Faculty of Engineering Resita Babeș-Bolyai University

> Prof. Mihajlo Stojčić, PhD Faculty of Mechanical Engineering University of Banja Luka

Assist. Prof. Esad Tombarević, PhD Faculty of Mechanical Engineering Podgorica, University of Montenegro

Assist. Prof. Boško Matović, PhD Faculty of Mechanical Engineering Podgorica, University of Montenegro Assist. Prof. Milovan Kotur, PhD Faculty of Mechanical Engineering University of Banja Luka

Prof. Hasan Smajić, PhD University of Applied Sciences Keln Germany

Assist. Prof. David C. Finger, PhD School of Science and Engineering University of Reykjavik, Iceland

Assoc. Prof. Edin Berberović, PhD Polytechnical Faculty University of Zenica

Assoc. Prof. Siniša Bikić, PhD Faculty of Technical Sciences University of Novi Sad

Prof. Živojin Stamenković, PhD Faculty of Mechanical Engineering University of Niš

Prof. Miloš Simonović, PhD Faculty of Mechanical Engineering University of Niš

Prof. Jasna Glišović, PhD Faculty of Engineering Sciences University of Kragujevac

Research Associate Vencislav Grabulov, PhD, IMS Institute, Belgrade, Serbia

Prof. Nenad Djordjevic, PhD Senior Lecturer in Mechanical Engineering CASMEC Research Centre Director, United Kingdom

Prof. Radovan Bulatović, PhD Faculty of Mechanical and Civil Engineering Kraljevo, Serbia

Prof. Predrag Živković, PhD Faculty of Mechanical Engineering University of Niš

13.	OPTIMIZATION PROBLEM WITH THE GOAL OF MINIMIZING THE MASS OF GEARS Anja Velemir, Ljubica Spasojević, Nenad Petrović, Nenad Kostić, Nenad Marjanović	117		
14.	OPTIMIZATION SURFACE ROUGHNESS IN POWDER MIXED ELECTRICAL DISCHARGE MACHINING OF TITANIUM ALLOY D. Rodic, M. Gostimirovic, M. Sekulic, B. Savkovic, A. Aleksic	121		
15.	PARAMETRIC OPTIMIZATION IN END-MILLING OPERATION OF ALMGSI1 ALLOY USING A HYBRID WASPAS-TAGUCHI TECHNIQUE Adnan Mustafić, Ragib Spahić	126		
16.	6. PROGRAMMING METHODS AND PROGRAM VERIFICATION FOR 3-AXIS RECONFIGURABLE HYBRID KINEMATICS MACHINE S. Zivanovic, G. Vasilic, Z. Dimic, N. Vorkapic, B. Kokotovic, N. Slavkovic			
17.	STRUCTURE AND MECHANICAL PROPERTIES OF MIG WELDED BUTT-JOINTS OF ALUMINUM ALLOY 2024 T351 D. Milčića, M. Milčića, D. Klobčarb, A. Đurićc, N. Zdravkovića	144		
18.	TOWARDS OPTIMISED END-OF-LIFE PRODUCT DISASSEMBLY SYSTEM SELECTION D. Mlivić, Z. Kunica, J. Topolnjak			
19.	DECISION SUPPORT SYSTEM FOR MATERIAL SELECTION D. Petković, M. Madić, P. Živković	159		
20.	DEPENDENCE OF THE TEMPERATURE FIELD ON THE NUMBER OF SIMULTANEOUSLY FDM-PRINTED PLA SAMPLES RR. Turiac, V. Cojocaru, N. Bacescu, D. Frunzaverde, CO. Miclosina, G. Marginean	165		
21.	DETERMINATION OF THE MACHINABILITY OF LEADED BRONZE BY MEASURING CUTTING FORCES AT TURNING WITH WC – CO COATED CARBIDE INSERTS N. Šibalić, M. Mumović, O. Mijanović	173		
22.	INFLUENCE OF THE LAYER THICKNESS AND THE FILAMENT COLOR ON THE SURFACE FINISH OF PLA SAMPLES PRINTED BY FDM N. Bacescu, D. Frunzaverde , RR. Turiac, V. Cojocaru, CR. Ciubotariu, G. Marginean	178		
	ENERGETICS AND THERMAL ENGINEERING	185		
1.	OCCURRENCE OF CRACKS DUE TO INADEQUATE TURBINE SHAFT CONSTRUCTION Srđan Bulatović, Vujadin Aleksić, Bojana Zečević, Biljana Prochaska	187		
2.	EXPERIMENTAL RESEARCH OF THERMAL DRYING CONDITIONS IN FOOD DRYER F. Mojsovski, V. Mijakovski	193		
3.	FLUE GAS ANALYSIS, NECESSITY OR OBLIGATION Vladimir V. Jovanović, Dragoslava D. Stojiljković, Nebojša G. Manić	198		
4.	INCREASING THE ENERGY EFFICIENCY OF EDUCATIONAL BUILDINGS AS A FUNCTION OF ADAPTATION TO CLIMATE CHANGES M. Radujković, G. Janjić			
5.	INFLUENCE OF SOLAR FRACTION ON PHOTOVOLTAIC GENERATED ENERGY AT SERBIAN RESIDENTIAL BUILDING Danijela Nikolić, Saša Jovanović, Vanja Šušteršič, Natalija Aleksić, Zorica Đorđević	210		
6.	LONG TERM SIMULATION OF VERTICAL GCHP SYSTEM FOR A BUILDING WITH ASYMMETRIC COOLING AND HEATING LOADS	216		

4.	ENERGY MANAGEMENT MATURITY MODEL FOR SERBIA: LINKING ISO 50001 AND EXISTING PRACTICES M. Rajić, P. Milosavljević, R. Maksimović			
5.	GLOBAL ELECTRONIC WASTE B. Dudić, P. Kovač, B. Savković, E. Beňová, D. Ješić			
6.	INVESTIGATION OF THE INFLUENCE OF CHARACTERISTIC PARAMETERS ON THE ACCURACY OF CT MEASUREMENT G. Jotić, B. Štrbac, T. Toth, M. Ranisavljev, M. Hadžistević, M. Dovica, B. Runje			
7.	LIFE-CYCLE COMPARISON OF THE HALL-HEROULT PROCESS, INERT ELECTRODES, AND ENERGY SUPPLY IN ALUMINUM PRODUCTION B. Bronkema, G. Sævarsdóttir, D. C. Finger			
8.	METHODOLOGY OF EVALUATION OF ECOLOGICAL CHARACTERISTICS OF RESIDENTIAL BUILDINGS IN BOSNIA AND HERZEGOVINA Dragica Arnautović-Aksić			
9.	QUALITY MANAGEMENT OF THE PRODUCTION OF PLASTIC INJECTION MOLDING TOOLS G. Janjić, J. Marić, Z. Tanasić, M. Vuković, T. Berlec			
10.	. THE EVALUATION OF PROCESS PERFORMANCE BY APPLYING THE DEA METHOD FOR EVALUATING 3D PRINTERS A. Tomović, J. Šaković Jovanović, A. Vujović			
11.	A SURVEY ON LEAN METHODOLOGY IMPLEMENTATION IN A SMALL AND MEDIUM ENTERPRISES IN THE REPUBLIC OF SERBIA D. Pavlović, P. Milosavljević, S. Mladenović	470		
	MAINTENANCE OF ENGINEERING SYSTEMS AND OCCUPATIONAL SAFETY ENGINEERING	475		
1.	IMPORTANCE OF EXAMINATION OF COLLECTOR FOR IMPURITIES AFTER OIL PURIFICATION FOR HUMAN AND ENVIRONMENTAL SAFETY M. Jaric, S. Petronic, N. Budimir, B. Rajcic, Z. Stevic	477		
2.	TECHNICAL DIAGNOSTICS – THE BASIS OF PREVENTIVE OR CORRECTIVE MAINTENANCE? D. Branković, Z. Milovanović	483		
	MATERIALS AND WELDING	488		
1.	LIFE ASSESSMENT USING THE FINITE ELEMENT METHOD OF HIGH- STRENGTH LOW- ALLOY STEEL SAMPLES EXPOSED TO LOW-CYCLE FATIGUE V. Aleksić, S. Bulatović, B Zečević, A. Maksimović, Lj. Milović	490		
2.	CHARACTERIZATION AND HEAT TREATMENT OF ARMOUR STEEL OF NEW GENERATION D. P. Kosec, J. Bernetič, A. Nagode, G. Kosec, M. Soković, B. Kosec			
3.				
4.	FINITE ELEMENT CALCULATION OF REDESIGNED WELDED JOINT AT SUPPORT FOR FRAME STAGE-LIKE STRUCTURE Aleksandra Arsić, Željko Flajs, Vlada Gašić, Nenad Zrnić			
5.	INFLUENCE OF INJECTION MOLDING PARAMETERS AND GATE POSITION ON THE TENSILE STRENGTH OF POLYMER PART Edis Nasić, Denijal Sprečić, Jasmin Halilović, Džemal Kovačević	517		



Banja Luka 1–2 Jun 2023.

DEMI 2023

16th International Conference on Accomplishments in Mechanical and Industrial Engineering

www.demi.mf.unibl.org



Occurrence of cracks due to inadequate turbine shaft construction

Srđan Bulatović^a, Vujadin Aleksić^a, Bojana Zečević^b, Biljana Prochaska^c

^a Institute for Testing of Materials (IMS Institute), Bulevar vojvode Mišića 43, Belgrade, Serbia ^bUniversity of Belgrade, Innovation Centre of Faculty of Technology and Metallurgy, Karnegijeva 4, Belgrade, Serbia ^cUniversity of Banja Luka, Faculty of Mechanical Engineering, Bulevar vojvode Stepe Stepanovica 71, Banja Luka, Bosnia and Hercegovina

Abstract After several decades of constant exploitation of the horizontal bulb turbine, which is an integral part of the hydroelectric power unit, empirically, the formation of a crack occurs in the turbine shaft due to the influence of corrosion, erosion and cavitation.

Through experimental tests and calculations it has been determined that values of bending stresses of the turbine, which occur due to the action of fatigue and corrosion, as well as stress concentration, are bigger than 25 MPa for flanges exposed to water, and in other case bigger than 40 MPa for flanges exposed to `corrosive water` and can cause the occurrence of surface cracks on the transition radius between the cylindrical part of the shaft and the flange. It has been determined that stress values in the zone under the influence of bending stresses were bigger than allowable values, which led to the occurrence of many cracks due to fatigue corrosion. One of those cracks caused the failure of the shaft and of the whole turbine.

Keywords fatigue, crack, turbine shaft, stress concentration

1. INTRODUCTION

Turbine loads originate during the production of components and equipment assembling (residual stresses), during the process of performing functional requirements in exploitation (stationary and dynamic loads) and during the disturbed process of exploitation (non-stationary dynamic loads). It's clear that component and equipment loads can't be expressed by a simple mathematical function knowing that unpredictable influence of corrosion, erosion and cavitation during exploitation should be taken into account. That's the reason why extensive researches,

Corresponding author

Phd Srđan Bulatović, Research Associate srdjan.bulatovic@institutims.rs Institute for testing of materials-IMS Institute Bulevar vojvode Mišića 43 Belgrade, Serbia tests and inspections of hydropower plant equipment have been undertaken [1 - 7].

Turbine shaft was assembled by welding the cylindrical body of the hollow shaft (outer diameter 1200 mm, internal diameter 600 mm) to the flange, made of 20GSL steel. During welding heat-affected zone has been created, which overlapped the transition diameter. Residual stresses were accumulated at the external surface of the transition area from the shaft to the flange. Anti-corrosive protection in the shaft flange area has been exposed to water. After several hundred thousand hours of use, a huge loss of oil from the regulating system of hydroelectric generating set was noticed. After the exclusion of the hydroelectric generating set from the service and visual inspection of all suspicious locations a crack, 2100 mm long, was detected, through which the turbine oil from the servo motor leaked, on the transition radius

R80 from the cylindrical part of the shaft toward the runner hub.

2. ASSESSMENT AND ANALYSIS OF STRENGTH AND FRACTURE OF THE **TURBINE SHAFT RADIUS**

Turbine shaft is subjected to tensile stress due to the effect of the hydraulic force on turbine runner.

Pressure of oil in the servo motor of the runner in the closing stroke and axial hydraulic force load subject the flange to bending. The weight of the runner and of the shaft itself subject the shaft to cyclic bending. Due to the transfer of the force the shaft is subjected to torsion as well.

Combination of cyclic loads and corrosive environment (leakage of water through the seal, poor execution and non-renewal of the corrosion protection) led to the occurrence of the corrosion fatigue on the transition radius (location where value of the stress concentration factor is 3). Corrosion fatigue damages, as far as stress concentration is concerned, act like cracks (stress concentration value is ranging from 3 to 6).

High-cycle fatigue conditions in a corrosive environment the initiation of cracks occurred, and their joining led to the formation of 20-30 mm long cracks, which was confirmed by the existence of corrosion products on the smooth fracture surface. When the load bearing area of the turbine shaft, under low-cycle fatigue conditions, fell under the critical value in the crack growth area the fracture occurred. That segment of the area is embossed and deprived of corrosion products.

Calculation regarding the critical cross-section of the shaft has been carried out through the use of the Theory of Elasticity and data provided by the manufacturer. Taking into account the fact that the fracture is irregularly shaped, it has been adopted that the critical cross-section is positioned at the end of the cylindrical part of the shaft.

Critical cross-section of the turbine shaft is subjected to [7]:

- Axial hydraulic force F_a=5.5426-106 N,

- Moment of torsion M_t=4.278 ·10⁶ Nm,

(P=28000 kW-turbine power and n=1.04166 s⁻¹ - turbine shaft number of revolutions)

- Bending moment M₀=337768 Nm (occurs due to the action of the axial hydraulic force and

force that occurs due to the oil pressure in the cylinder of the servo motor of the runner),

- Bending moment Mo=1964943 Nm (occurs due to the weight of the runner and weight of the part of the flange as far as the critical crosssection):

- Tensile stress due to the action of the axial hydraulic force:

$$\sigma_z = \alpha_z \frac{F_a}{A_k} = 14,3 \, MPa \tag{1}$$

where: $\alpha_z = 2.19$ -stress concentration factor during tension and A_k critical cross-section area. - Bending stress due to the action of the axial force and force that occurs due to the pressure in the servo motor of the runner

$$\sigma_o = \frac{M_o}{W_o} = \frac{M_o}{h^2/6} = 22,52MPa$$
(2)

where: W_o-moment of resistance per length unit of the critical cross-section. - Torsional stress:

$$\tau = \alpha_t \frac{M_t}{W_t} = \alpha_t \frac{M_t}{\frac{\pi \cdot D^3}{16} \left[1 - \left(\frac{D}{d}\right)^4\right]} = 20,85MPa$$
(3)

where: W_t-polar moment of resistance per length unit of the critical cross-section, $\alpha_t = 1.55$ - stress concentration factor during torsion for

$$\frac{D_p}{D} = \frac{2300}{1200} = 1,916 \qquad \frac{R}{D} = \frac{80}{1200} = 0,066$$
(4)

-Equivalent static stress at the critical crosssection:

$$\sigma_m = \sqrt{(\sigma_z + \sigma_o) + 4\tau^2} = \sqrt{(14,3+22,52)^2 + 4\cdot 20,85^2} = 55,6MPa$$
(5)

Cyclic stress at the critical cross-section occurs due to the bending moment caused by weights of the runner and of the part of the flange as far as the critical cross-section:

$$\sigma_a = \alpha_s \frac{M_s}{W_s} = \alpha_s \frac{M_s}{\frac{\pi \cdot D^3}{32} \left[1 - \left(\frac{D}{d}\right)^4\right]} = 24,46MPa$$
(6)

where: W_s -moment of resistance per length unit of the critical cross-section, α_s =1.98-stress concentration factor during bending for

$$\frac{D_p}{D} = \frac{2300}{1200} = 1,916 \quad \frac{R}{D} = \frac{80}{1200} = 0,066 \tag{7}$$

2.1 Corrosion fatigue factor of safety

Factor of safety of the turbine shaft, in relation to corrosion fatigue and in conditions of cyclic loading of amplitude σ_a =24.4 MPa and corrosion is obtained through the use of the following equation:

$$S_{\sigma} = \frac{\sigma_{-1} - \psi_{\sigma} \cdot (\sigma_m + \sigma_{MO})}{\sigma_a} \tag{8}$$

where: $\sigma_{-1} = 26.5$ MPa-permanent corrosion fatigue strength of steel 20GSL during the action of the alternating changeable load in the corrosive environment, ψ_{σ} -coefficient that takes into account the asymmetry of the cycle and is equal to the ratio of the corrosion fatigue strength σ_{-1} and tensile strength R_m .

$$\psi_{\sigma} = \frac{\sigma_{-1}}{R_{m}} = \frac{26.5}{480} = 0.0552 \tag{9}$$

 σ_m -maximum value of static exploitation stresses at the calculated cross-section, eq. (5). σ_a -amplitude of cyclic stresses, eq. (6).

 σ_{M0} -residual stresses present after casting and heat treatment have not been taken into account (σ_{M0} =0 MPa) because there were no exact values available.

Permanent corrosion fatigue strength is being determined experimentally by testing the samples in the water and correcting the obtained results through the use of dimensional factors. Factor of safety is less than S_{σ} =1.5, the value predicted by the manufacturer's designation.

2.2 Effect of Stress Concentration and Corrosion on Fatigue Strength

At locations of sudden changes of shape of loaded structural components local increase of stress (stress concentration) occurs. Level of stress increase is defined by the ratio of the maximum local (σ_{max}) and nominal (σ_{nom}) stress, which is being called the theoretical stress concentration factor [6]:

$$K_{t} = \frac{\sigma_{\max}}{\sigma_{nom}}$$
(10)

Fatigue strength due to the action of the corrosive environment is defined by the following factor:

$$k_{kor} = \frac{\sigma_{\max(-1)kor}}{\sigma_{\max(-1)}} \tag{11}$$

where: $\sigma_{max(-1)kor}$, $\sigma_{max(-1)}$ -fatigue strengths of smooth specimens in the corrosive environment and in the air atmosphere, respectively.

Fatigue strength in the corrosive environment depends on the number of cycles, but also on the length of exposure period of elements to the corrosive environment.

The joint effect of corrosion and stress concentration can be expressed by the following coefficient:

$$K_{fkor} = K_f + \frac{1}{k_{kor}} - 1$$
 (12)

where: K_f =1.98-effective stress concentration factor for testing in the air atmosphere, k_{kor} =0.5 (for R_m =480 MPa) - coefficient of the effect of corrosion for smooth specimens. As far as the turbine shaft is concerned, value of stress concentration coefficient, including the effect of corrosion, is K_{fkor} =2.98.

Corrosion fatigue analysis of asymmetric cycle it has been determined that mean tensile stress unfavorably affects, or in other words significantly decreases the dynamic durability amplitude. Mean pressure stresses favorably affect the resistance to corrosion fatigue.

Decrease of fatigue strength of an element with respect to fatigue strength of the smooth specimen is calculated through the use of the overall fatigue strength reduction factor:

$$K_{D} = \left(\frac{K_{f}}{k_{3}} + \frac{1}{k_{kor}} - 1\right) \frac{1}{k_{po}k_{A}}$$
(13)

 $K_f = 1.98$ -stress concentration coefficient,

 $k_3 \mbox{=} 0.6$ - cross-section coefficient,

 $k_{\text{po}}\mbox{=}1\mbox{-}coefficient$ that takes into account technological methods of surface strengthening,

 k_A =1-coefficient of anisotropy for steel castings, k_{kor} =0.5-corrosion coefficient.

At the end, K_D =4.28 for the turbine shaft. Factor K_D can be used in formulas for determination of the factor of safety.

2.3 Analysis of fracture mechanics parameters

To assess material behaviour and structural integrity in the presence of cracks, fracture mechanics parameters are used. Also, fracture mechanics parameters are used for better determine the tendency to crack growth, critical conditions for fracture development, material resistance to rapid crack propagation.

During 1961, Paris, Gomey, and Anderson have first proposed that the crack growth rate, da/dN, might be correlated with the stress intensity factor range, ΔK , when the material is exposed to variable loading of constant amplitude.

Paris–Erdogan equation according to Paris' law [8,9] is the fatigue crack growth rate, which is defined as a function of the stress intensity factor range ΔK :

$$\frac{da}{dN} = C \cdot (\Delta K)^m \tag{14}$$

where *C* and *m* are material parameters. These constants are related to the fatigue properties, material microstructure, stress, frequency, cyclic loading, and applied temperature. The constant m is usually between 2 and 4, near 4 for metallic materials. For materials with low static fracture toughness, the value of material parameter *m* can be as high as 10.

The diagram in Fig. 1 shows three different regimes of crack growth. The fatigue life can be divided into two parts: crack initiation phase (regime A) and propagation phase (regime B). Fatigue crack propagation behaviour is typically described in terms of crack growth rate or crack length extension per cycle of loading (da/dN) plotted against the stress intensity factor range or the change in stress intensity factor from the maximum to the minimum load [10].

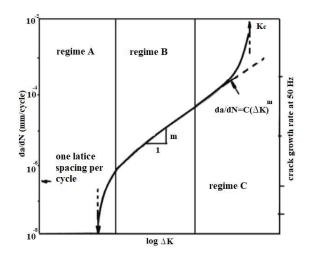


Fig. 1. Different regimes of stable fatigue crack propagation [11]

Using CRACKTRONIC pulsator, in load control conditions [12, 13], the fatigue crack growth rate da/dN and fatigue threshold ΔK_{th} are performed.

Crack growth is monitored by measuring potential drop by strain gauge RUMUL RMF A-5, measuring 5 mm length, located on the specimen face surface, Fig. 2.




Fig. 2. Strain gauge RUMUL RMF A-5 located on the Charpy specimen (dimensions: 55x10x10 mm) face surface

Strain gauges RUMUL RMF A-5 of 5 mm length are cemented on machined specimens, allowing crack growth monitoring by FRACTOMAT device, based on electrical potential of gauge and connected with instrumentation, Fig. 3. The measuring gauge, a thin resistant measuring foil, is cemented on the specimens in the same way as classical strain gauges. As the crack grows under the measuring foil causing it to rip, it traces the fatigue crack tip, changing foil electrical resistance linearly with the crack length [14].

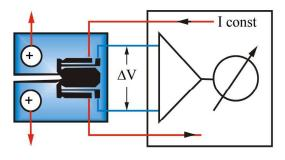


Fig. 3. Scheme of measurement foil and crack growth detection

By reducing the relationship between the fatigue crack growth rate per cycle da/dN and the range of stress intensity factor ΔK is determined the coefficient *C* and the exponent *m*. ΔK , which depends on the geometry of the specimen, the length of the crack, and on the range of variable force, ΔP , should be added to the fatigue crack growth rate for current crack length *a* [12].

Table 1 shows values of the fatigue threshold ΔK_{th} and material parameters-coefficient *C* and exponent *m* for fatigue crack growth, according the standard ASTM E647 [15] for determining the stress intensity factor range.

Table 1. Fracture mechanics parameters forspecimens taken longitudinally and transversallyfrom the casting

Spec.	Fatigue threshold ΔK _{th} , MPa m ^{1/2}	Coeff. C	Coeff. m	da/dN, m/cycle at ∆K=10 MPa m ^{1/2}
Longitu- dinal	8,7	3.0 · 10 ⁻¹¹	2	5.62 · 10 ⁻⁰⁸
Transv- ersal	7.4	3.2 · 10 ⁻¹¹	4	6.36 · 10 ⁻⁰⁸

3. CONCLUSION

Calculation of fatigue strength, fracture mechanics parameters and effect of the stress concentration in the corrosive operating environment it can be concluded that cracks and fracture of the turbine shaft before its predicted service lifetime passed occured due to the inadequate construction solution regarding the production of the shaft.

More precisely, the mentioned refers to occurrence of initial cracks in corrosive environment and insufficient moment of resistance in the critical cross-section of the transition radius and shaft operation in the corrosive environment, as well as exposure to the leaking water, which caused the bending stress to grow beyond acceptable values.

Acknowledgements

This research is supported by the Ministry of Education, Science and Technological Development of the Republic of Serbia (Contract No. 451-03-47/2023-01/ 200012).

REFERENCES

- Angehrn, R., Eckert, R. Service Life of Horizontal Shafts in Low Head Turbines under Corrosion Fatigue, *IAHR 15th Symposiym*, 1990, Belgrade.
- [2] Ohashi, W. (1991). Vibration and Oscillation of *Hydraulic Machinery*, Ashgate, Farnham.
- [3] Vladislavlev. L. A., "Machine Vibration of Hydroelectric Plant", 1972, Moscow.
- [4] Pejovic, S., Maricic, T., Karney B.W. (2009). The Guide to Hydropower Mechanical Design, *ASME* "Hydro Power Technical Committee", HCI Publications, New edition planned.
- [5] Pejovic S. (1997). Profit Management and Control of Hydropower and Pump Plants, *Proceeding of the International Joint Power Generation Conference, Denver, Colorado, p. 539* -545.
- [6] Peterson R.E. (1974) *Stress concentration factor*, John Wiley&Sons, Inc, New York.
- [7] Hertzberg R. (1995). *Deformation and fracture mechanics of engineering materials*, John Wiley&Sons, Inc, New York.
- [8] Milovic, LJ., Vuherer, T., Radakovic, Z., Petrovski, B., Jankovic, M., Zrilic, M., Danicic, D. (2011). Determination of fatigue crack growth parameters in the welded joint of HSLA steel, *Structural integrity and life*, vol. 11, no. 3, p. 183-187.
- [9] Burzic, M., Manjgo, M., Kozak, D., Prokic-Cvetkovic, R. (2013). The effects of dynamic load on behaviour of welded joint a-387 gr. 11 alloyed steel, *Metalurgija*, vol. 52, no. 1, p. 27-31.
- [10] Alam, M.S. (2005). Structural integrity and fatigue crack propagation life assessment of welded and weld-repaired structures. PhD thesis. Louisiana State University and Agricultural and Mechanical College, Baton Rouge.

- [11] Milovic, LJ., Vuherer, T., Radakovic, Z., Petrovski, B., Jankovic, M., Zrilic, M., Danicic, D. (2011). Determination of fatigue crack growth parameters in the welded joint of HSLA steel, *Structural integrity and life*, vol. 11, no.3, p. 183-187.
- [12] Burzic, M., Kutin, M., Puharic, M., Adamovic, Z. (2007). An effect of service conditions to the behavior of welded joint of the alloyed steel 13 Cr Mo 4 4 (Č.7400), *Tehnička dijagnostika*, vol. 6, no. 2, p. 19-25.
- [13] Popovic, O., Prokic-Cvetkovic, R., Sedmak, A., Buyukyildrim, G., Bukvic, A (2011). The influence of buffer layer on the properties of surface welded joint of high-carbon steel, *Materiali in tehnologije /Materials and technology*, vol. 45, no. 6, p. 579- 584, 2011.
- [14] Camagic, I., Burzic Z., Cvetkovic, S. (2008). The usage of the fracture mechanics in determining the growth parameters of the fatigue crack for particular areas of a welded joint, *Welding & Welded structures*, vol. 53, no. 3, p. 97-103.
- [15] ASTM E647. (2002). Standard Test Method for Measurement of Fatigue Crack Growth Rates, Annual Book of ASTM Standards, ASTM.